06/02/2018 Appendix 1





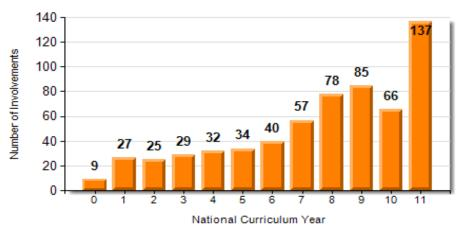
ELECTIVE HOME EDUCATION DASHBOARD

Children with Current Active Elective Home Education Involvements

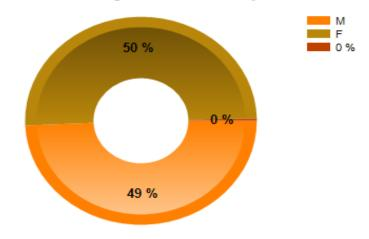
Data Quality Checks:

Current Number of Active EHE Involvements	<u>619</u>
Number of EHE Children who are Looked After	0
Number of EHE Children who are on a Child Protection Plan	2
Number of EHE Children who are on a Child in Need Plan	5

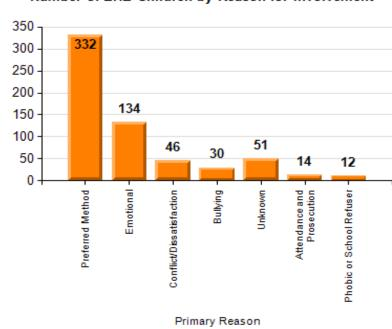
Number of EHE Children by National Curriculum Year (NCY)



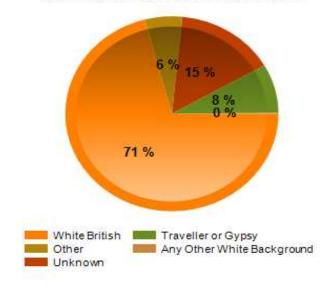
Percentage of EHE Children by Gender



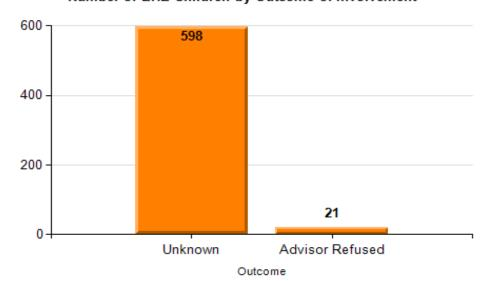
Number of EHE Children by Reason for Involvement



Percentage of EHE Children by Ethnicity



Number of EHE Children by Outcome of Involvement



Number of Elective Home Education Involvements Over the Last Five Academic Years

