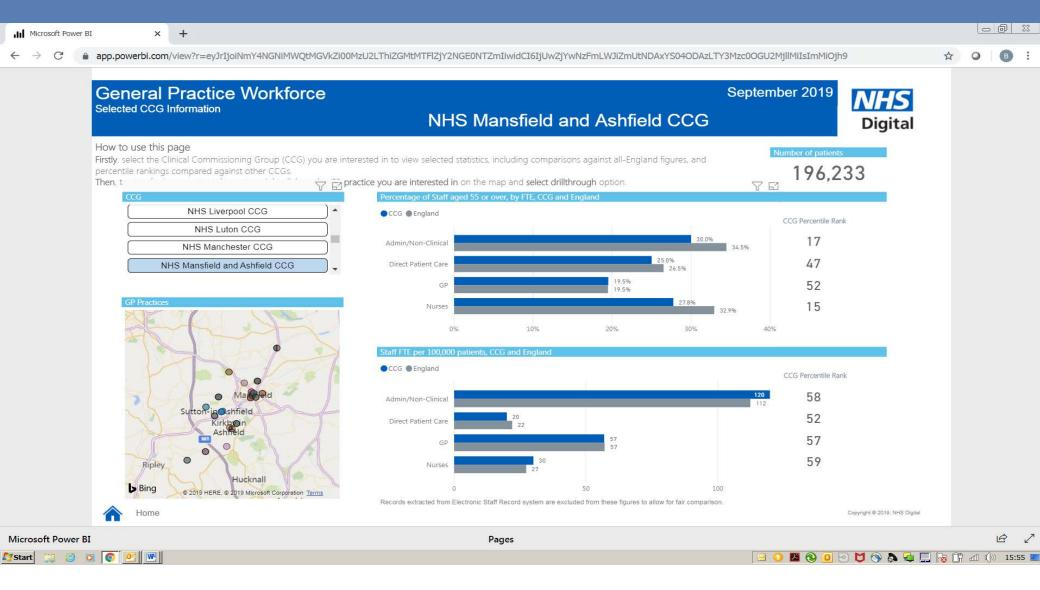
GP Access slides – compiled from General Practice Interactive Dashboard & GP Patient Survey Data

On behalf of the six Clinical Commissioning Groups in Nottingham and Nottinghamshire

For consideration by the Nottinghamshire County Council Health and Scrutiny Committee








Q31. Overall, how would you describe your experience of your GP practice?





Base: All those completing a questionnaire: National (760,037); CCG 2019 (2,808); CCG 2018 (2,918); Practice bases range from 81 to 137; CCG bases range from 1,402 to 13,580

%Good = %Very good + %Fairly good %Poor = %Very poor + %Fairly poor



Q22. Overall, how would you describe your experience of making an appointment?



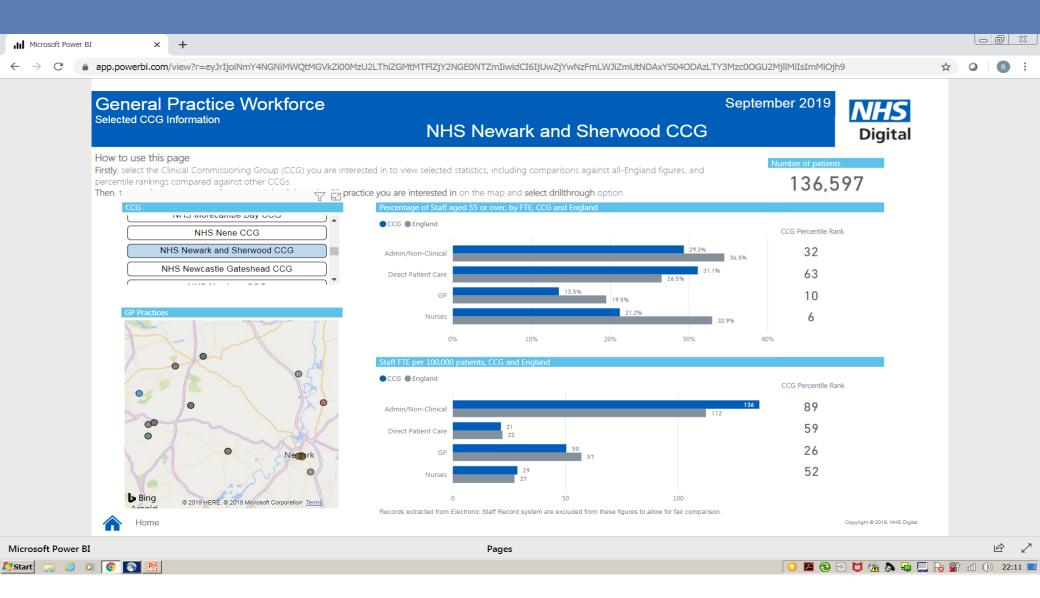


Base: All who tried to make an appointment since being registered: National (705,310); CCG 2019 (2,625); CCG 2018 (2,688); Practice bases range from 77 to 128; CCG bases range from 1,304 to 12,671

%Good = %Very good + %Fairly good %Poor = %Very poor + %Fairly poor

Ipsos MORI






psos

Q31. Overall, how would you describe your experience of your GP practice?





Base: All those completing a questionnaire: National (760,037); CCG 2019 (1,609); CCG 2018 (1,537); Practice bases range from 100 to 143; CCG bases range from 1,402 to 13,580

%Good = %Very good + %Fairly good %Poor = %Very poor + %Fairly poor



Q22. Overall, how would you describe your experience of making an appointment?



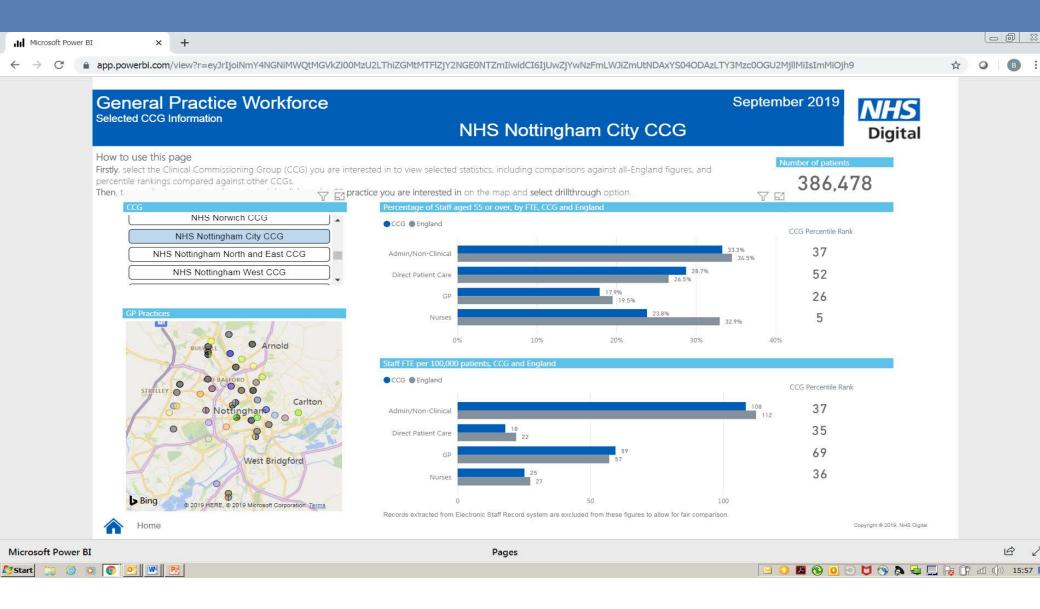


Base: All who tried to make an appointment since being registered: National (705,310); CCG 2019 (1,494); CCG 2018 (1,448); Practice bases range from 94 to 134; CCG bases range from 1,304 to 12,671

%Good = %Very good + %Fairly good %Poor = %Very poor + %Fairly poor

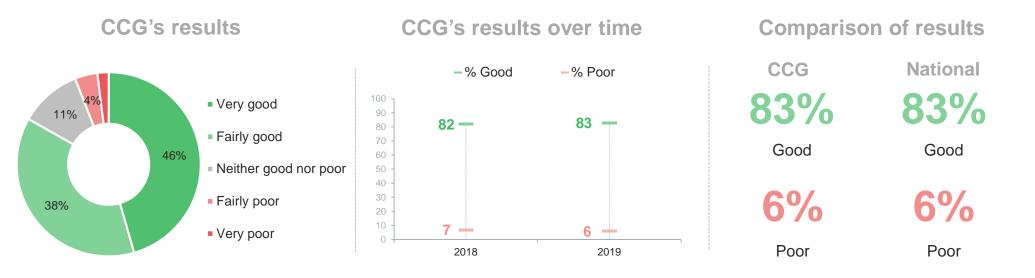
Ipsos MORI







Q31. Overall, how would you describe your experience of your GP practice?






Base: All those completing a questionnaire: National (760,037); CCG 2019 (5,283); CCG 2018 (5,185); Practice bases range from 22 to 133; CCG bases range from 1,402 to 13,580

%Good = %Very good + %Fairly good %Poor = %Very poor + %Fairly poor



Q22. Overall, how would you describe your experience of making an appointment?



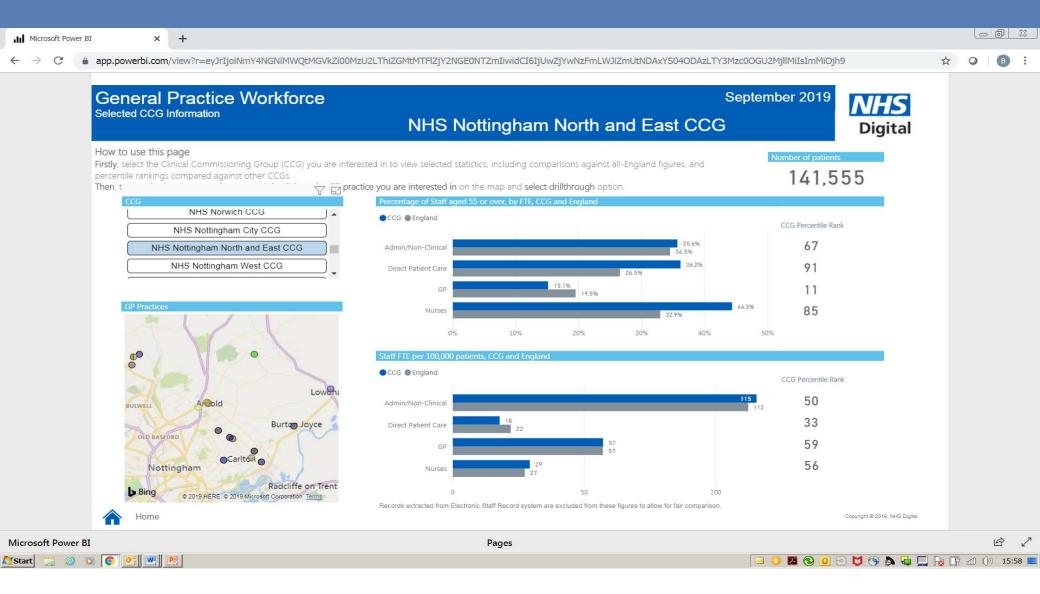


Base: All who tried to make an appointment since being registered: National (705,310); CCG 2019 (4,868); CCG 2018 (4,769); Practice bases range from 20 to 125; CCG bases range from 1,304 to 12,671

%Good = %Very good + %Fairly good %Poor = %Very poor + %Fairly poor

Ipsos MORI








Q31. Overall, how would you describe your experience of your GP practice?





Base: All those completing a questionnaire: National (760,037); CCG 2019 (1,919); CCG 2018 (2,250); Practice bases range from 94 to 134; CCG bases range from 1,402 to 13,580

%Good = %Very good + %Fairly good %Poor = %Very poor + %Fairly poor

Ipsos MORI



Q22. Overall, how would you describe your experience of making an appointment?



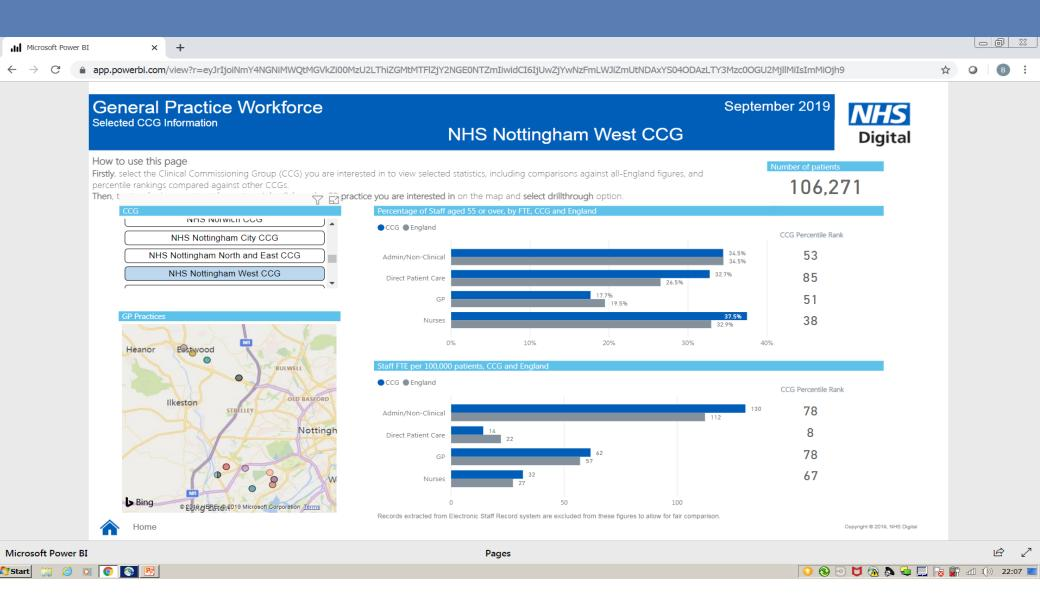


Base: All who tried to make an appointment since being registered: National (705,310); CCG 2019 (1,788); CCG 2018 (2,086); Practice bases range from 85 to 124; CCG bases range from 1,304 to 12,671

%Good = %Very good + %Fairly good %Poor = %Very poor + %Fairly poor

Ipsos MORI







Q31. Overall, how would you describe your experience of your GP practice?





Base: All those completing a questionnaire: National (760,037); CCG 2019 (1,432); CCG 2018 (1,292); Practice bases range from 108 to 133; CCG bases range from 1,402 to 13,580

%Good = %Very good + %Fairly good %Poor = %Very poor + %Fairly poor

Ipsos MORI Social Research Institute

© Ipsos MORI 18-042653-01 | Version 1 | Public



Q22. Overall, how would you describe your experience of making an appointment?



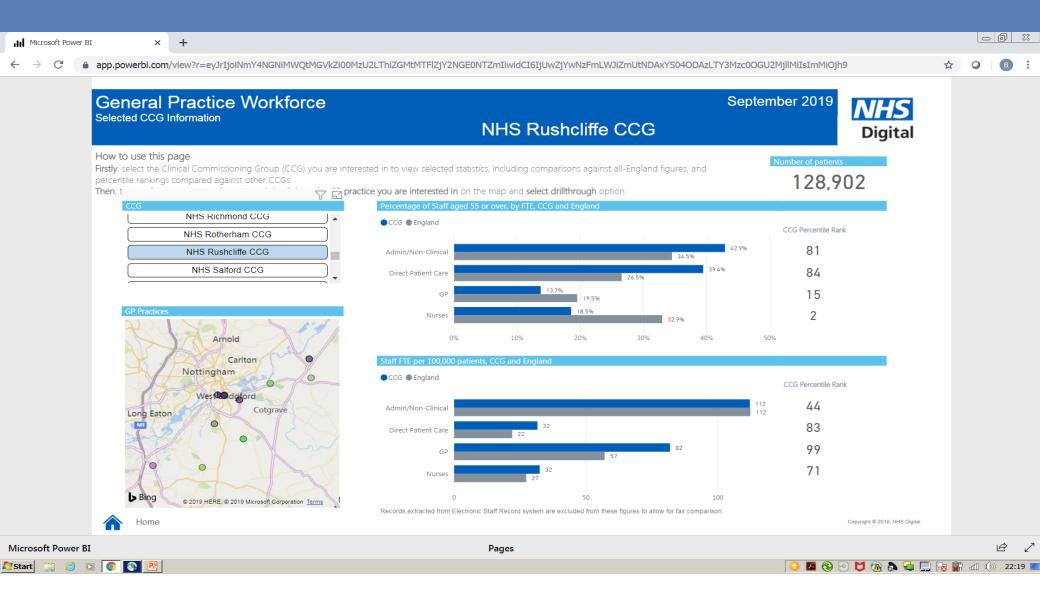


Base: All who tried to make an appointment since being registered: National (705,310); CCG 2019 (1,331); CCG 2018 (1,188); Practice bases range from 95 to 131; CCG bases range from 1,304 to 12,671

%Good = %Very good + %Fairly good %Poor = %Very poor + %Fairly poor

Ipsos MORI







Q31. Overall, how would you describe your experience of your GP practice?





Base: All those completing a questionnaire: National (760,037); CCG 2019 (1,402); CCG 2018 (1,381); Practice bases range from 99 to 139; CCG bases range from 1,402 to 13,580

%Good = %Very good + %Fairly good %Poor = %Very poor + %Fairly poor

Ipsos MORI



Q22. Overall, how would you describe your experience of making an appointment?





Base: All who tried to make an appointment since being registered: National (705,310); CCG 2019 (1,304); CCG 2018 (1,306); Practice bases range from 96 to 125; CCG bases range from 1,304 to 12,671

%Good = %Very good + %Fairly good %Poor = %Very poor + %Fairly poor

Ipsos MORI



Staff FTE per 100,000 patients

CCG	Direct Patient Care	GPs	Nurses
Mansfield & Ashfield	20	57	30
Newark & Sherwood	21	50	29
Nottingham City	18	59	25
Nottingham North & East	18	57	29
Nottingham West	14	62	32
Rushcliffe	32	82	32

England average	22	57	27
-----------------	----	----	----

Source: General Practice Interactive Dashboard - NHS Digital, September 2019



Patient survey comparison (% 'good')

CCG	Overall Experience of GP Practice	Overall Experience Making an Appointment
Mansfield & Ashfield	83%	65%
Newark & Sherwood	82%	64%
Nottingham City	83%	69%
Nottingham North & East	81%	62%
Nottingham West	91%	82%
Rushcliffe	89%	78%

England average83%67%

Source: GP Patient Survey 2019 - NHS England

