

Elective Home Education Dashboard 2021-22

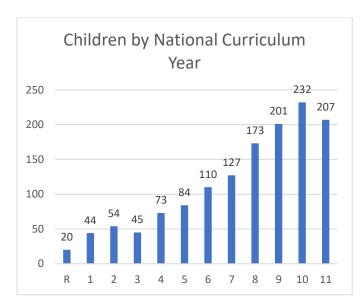
Section 1 of the Dashboard reports on data taken on the 24 June 2022 for this academic year, and the last Friday in June for subsequent years. This is the final day of statutory schooling for year 11 students and therefore represents the day in the year when the cohort is at its highest. The comparative data for the entire academic year within Section 2 is taken from 1 September- 31 August.

Section 1

1.1

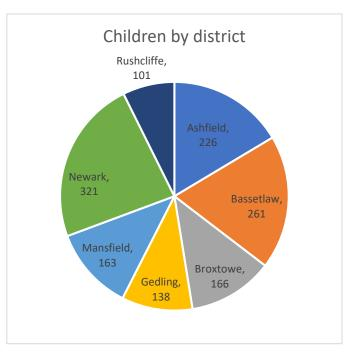
Total number of Electively Home Educated	
children and young people:	1370
Number with an EHCP:	25
Number who are Child Protection:	3
Number who are Child in Need:	4

1.3

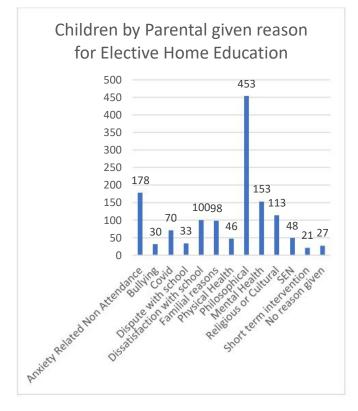


1.4

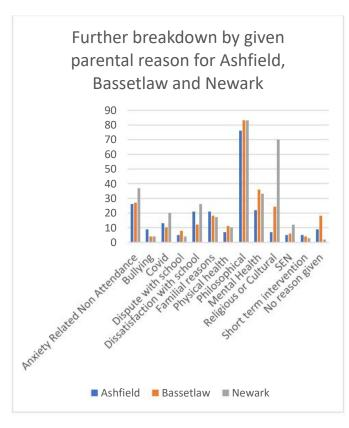
1.2



C:\Program Files (x86)\neevia.com\docConverterPro\temp\NVDC\17B668C1-DA78-4A91-94FC-2344D6693674\c8f41e25-317d-4e60-8434-50c61f465b7c.docx

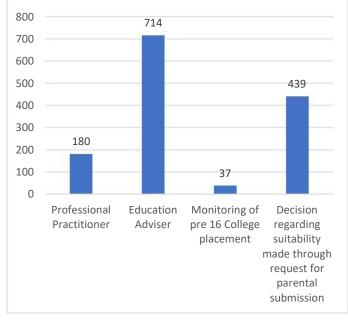


1.5



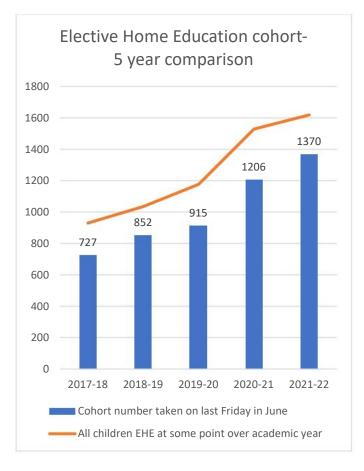
1.6

Ongoing support offered to familes where parents have chosen to home educate

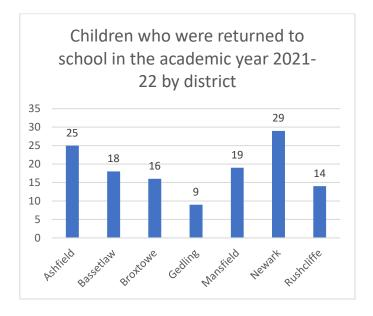


Section 2

2.1

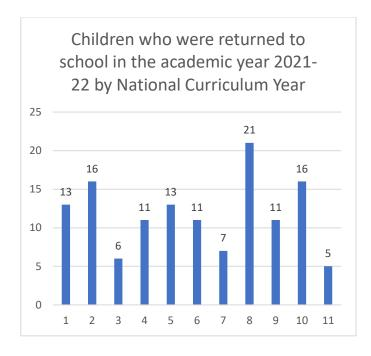


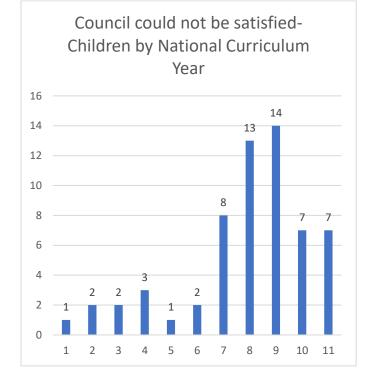
C:\Program Files (x86)\neevia.com\docConverterPro\temp\NVDC\17B668C1-DA78-4A91-94FC-2344D6693674\c8f41e25-317d-4e60-8434-50c61f465b7c.docx



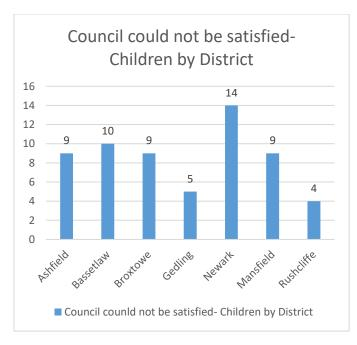
2.3

2.4





2.5



2.6

C:\Program Files (x86)\neevia.com\docConverterPro\temp\NVDC\17B668C1-DA78-4A91-94FC-2344D6693674\c8f41e25-317d-4e60-8434-50c61f465b7c.docx

