Appendix 1: Data for Children Missing from Home and Care

Annual children missing from home and care data are as follows:

Figure 1.

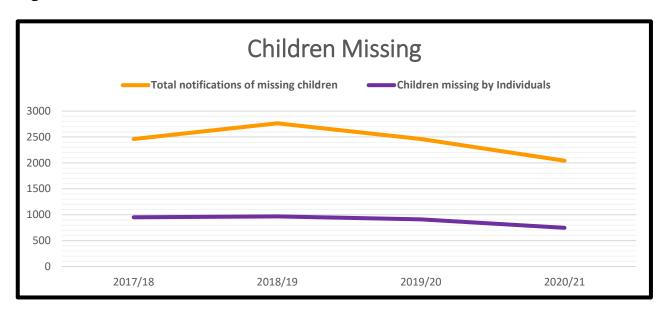


Figure 2.

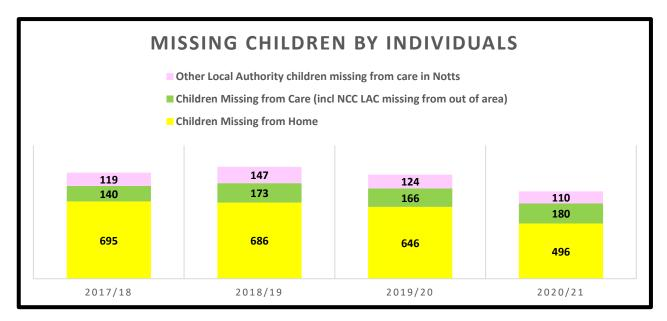


Figure 3.

	2017/18	2018/19	2019/20	2020/21
Total notifications of children 'missing' and 'missing – no apparent risk'*	2,461	2,764	2,462	2,043
*relating to individuals *ratio males to females *peak age range (yrs)	951 54:45 13-17	967 53:47 14-17	911 56:44 14-17	747 55:44 15-17
Children missing from home (relating to individuals)	695 (1,269 episodes)	686 (1,230 episodes)	646 (1,078 episodes)	496 (802 episodes)
NCC Children missing from care (relating to individuals) NB includes NCC looked after children missing from out of area	140 (764 episodes)	173 (973 episodes)	166 (774 episodes)	180 (857 episodes)
Other Local Authority Children missing from care in Notts (relating to individuals)	119 (427 episodes)	147 (582 episodes)	124 (610 episodes)	110 (385 episodes)
% Return Interviews (RI) required	77	80 (total of 2,235)	87 (total of 2,154)	91 (total of 1,862)
% RIs required from Children's Social Care		62	55	63
% RIs required from Family Service		17	21	3
% RIs required fromAdoption Service% RIs required from otherLocal Authorities		<1 21	2 25	<1 13
RHI's completed with input and engagement from the child				
% RIs completed by Children's Social Care		70 (977)	75 (893)	62 (726)
% RIs completed by Family Service		94 (354)	96 (413)	74 (42)
% RIs completed by Adoption Service		100 (1)	100 (2)	33 (1)
% RIs completed by other Local Authorities		36 (173)	29 (148)	41 (99)

Appendix 2: Child Sexual Exploitation (CSE)

Annual CSE data is as follows:

Figure 4.

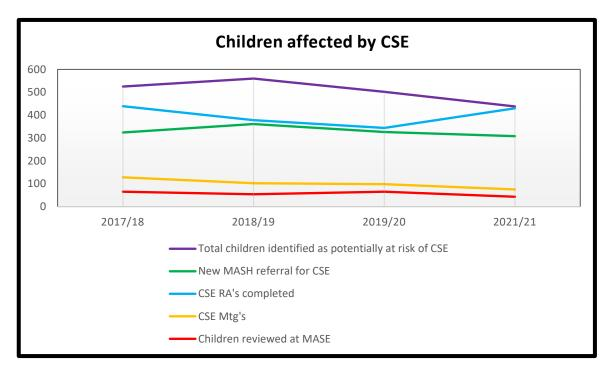


Figure 5.

	2017/18	2018/19	2019/20	2020/21
Total children identified as potentially at risk of CSE*	525	560	502	438
New Multi-Agency Safeguarding Hub (MASH) referrals re CSE	324	361	326	308
CSE Risk Assessments completed	439	378	344	430
Children considered at CSE Strategy Meetings	108 + 20 ICPCs	64 + 38 ICPCs	56 + 42 ICPCs	50 + 25 ICPCs
Peak age range (yrs)	15-16	15-17	14-17	13-16
Female: Male ratio	79:21	74:26	89:11	76:24
Children monitored at Multi Agency Sexual Exploitation (MASE) panel	65	54	65	43

*(new and open cases)