





Nottingham and Nottinghamshire Sustainability and Transformation Plan

David Pearson 13th June 2016





NHS

STPs

- Five year plans to be developed
- Route maps to improved, more sustainable health and care systems
- 44 footprints, which are vehicles for collaboration
- Nottingham and Nottinghamshire footprint
- Planning still needs to take place at different levels:
 - Mid Nottinghamshire and Greater Nottingham plans, sensitive to local population issues
 - Overarching plan that addresses strategic issues that require consideration on a larger population basis.





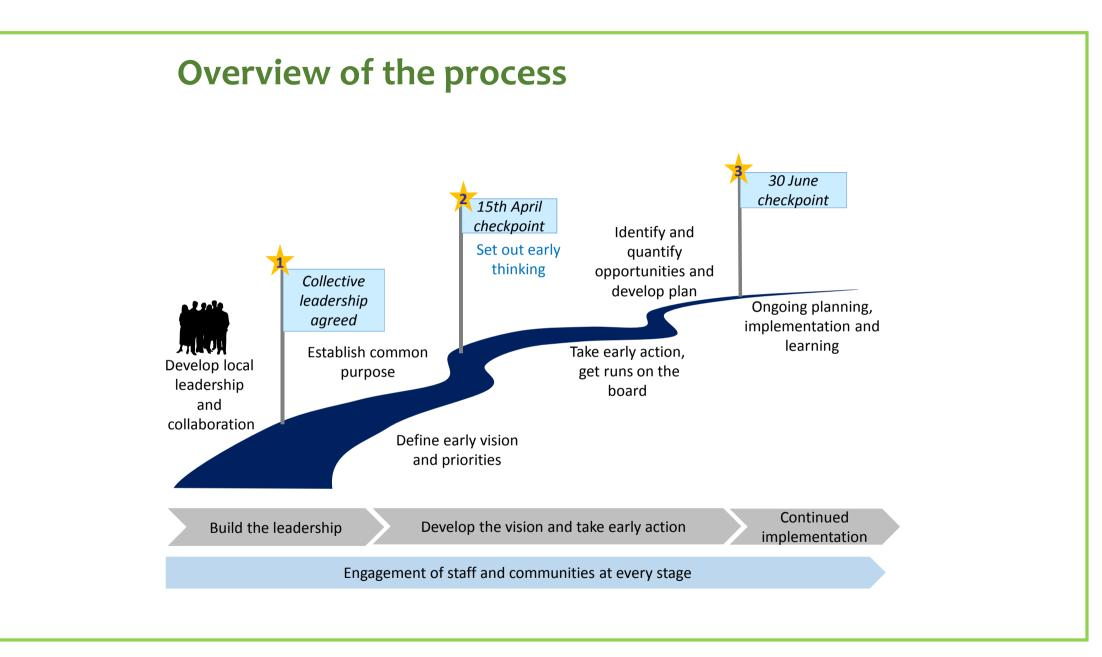
STPs cont.

- Population focused
- Vision for health and care system
- Focus on closing gaps in:
 - ✓ Health and Wellbeing
 - ✓ Care and Quality
 - ✓ Finance and Efficiency
- Building energy, relationships and collaborative leadership
- Trust and ownership is crucial for implementation





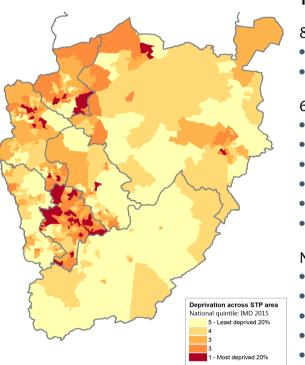
NHS



Nottingham and Nottinghamshire at a glance

Characteristics

- Local resident population of approx. 1,001,600 people
- Total spend £2.1 billion
- Diverse, growing and ageing population
- Local people want:
 - Support to stay well and independent
 - Quality care, with more services in or close to home
 - Joined-up services, that will be there for future generations



The System

8 Local Authorities

- Nottinghamshire County and districts
- Nottingham City (unitary)

6 CCGs

- Nottingham City
- Nottingham North East
- Nottingham West
- Rushcliffe
- Mansfield and Ashfield
- Newark and Sherwood

NHS Providers;

- Nottinghamshire Healthcare Trust
- Nottingham University Hospitals
- Sherwood Forest Hospitals
- Nottingham CityCare Partnership
- CircleNottingham
- Primary Care
- Out of Hours
- Ambulance

Patient flows into bordering areas



Opportunities for Nottingham and Nottinghamshire

- 1. Go further and deeper in our analysis of the gaps: Health and Wellbeing, Care and Quality, and Finance and Efficiency. We can investigate in more detail some of the key issues in practice and how we can improve outcomes and make the most of the public purse.
- Identify high impact changes which support implementation of local innovations. These will be things that we can coalesce around across the whole of Nottingham and Nottinghamshire as they make sense at scale.
- 3. We can collectively change the culture across Nottingham and Nottinghamshire to ensure that we deliver the necessary changes.







Governance and leadership

- STP Steering Group, comprising provider and commissioner CEOs, Healthwatch and LMC
- Clinical engagement through established Clinical Congress which is expanded to operate as the Steering Group
- Dedicated STP resources; Programme Director (appointed 26th April), Programme Manager, Finance lead, Clinical leadership
- STP Operational Oversight Group managing day to day development of the plan and stakeholder engagement
- Task and finish groups e.g. finance and efficiency, prevention
- Other key forums actively engaged e.g. Sustainable Services Board overseeing acute Hospital Merger
- City and County Health and Wellbeing Boards receiving regular updates
- Enabling workstreams being established, using existing forums where possible e.g. Workforce, ICT, One public estate. New and dedicated cross-system groups being bought together to focus on emerging areas e.g. Innovation
- Complex system, including 6 CCGs, 2 x Healthwatch, 8 Local Authorities (including districts and boroughs). Footprint now co-terminous with single acute provider, as well as mental health and community services.



• Associates to our plan in Bassetlaw are engaged



Describing the HWB gap - Healthy Life Expectancy

- Describes how long a person may live in good health based on survey data (measured separately for men and women)
- Challenge Life expectancy and healthy life expectancy are A however, life expectancy is increasing at a faster rate so our population is spending a greater proportion of its total life in poor health
- Primary aim of STP is
 HLE but not to the determinant of life

 Expectancy. Increasing 'life to years' should not adversely effect
 'adding years to life'







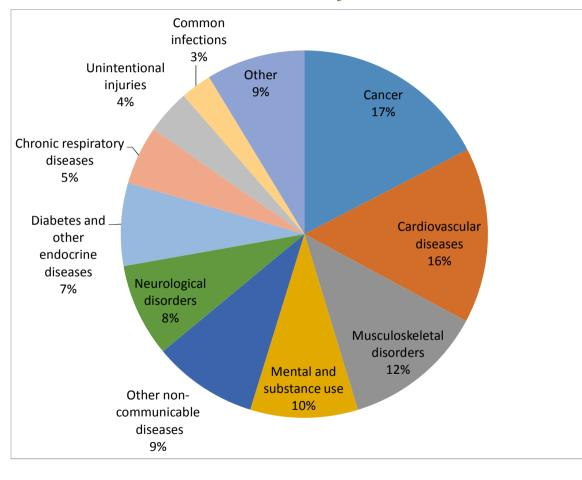
Target to increase Healthy Life Expectancy

Area	Males		Females	
Measure	Current	Target	Current	Target
Data period	(2012-2014)	(2019–2021)	(2012-2014)	(2019–2021)
City	57.8	61.0	58.4	61.6
County	62.1	65.3	62.8	66.0





What makes Nottinghamshire unhealthy? Proportion of ill-health caused by different diseases

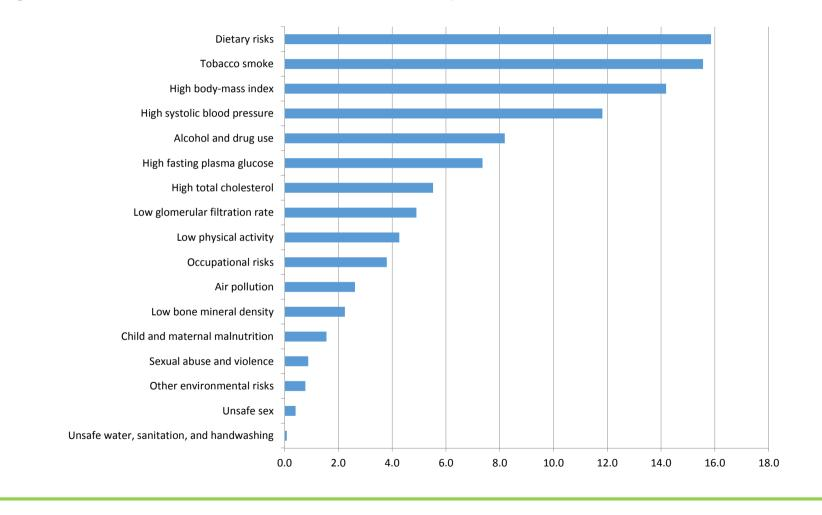






NHS

What causes Nottinghamshire's disease? Proportion of disease caused by different risk factors





NHS



What do we mean by the care and quality gap?

- New care model development
- Improving against clinical priorities
- Rollout of digital healthcare (Connected Notts)

• Includes:

- Plans for sustainable primary care
- New models of out-of-hospital care
- Models of acute care collaboration
- Urgent and emergency care
- Plans to improve quality and safety
- Transforming care (learning disabilities)
- Mental health
- Place-based commissioning..... and other areas





NHS

What are our main gaps?

- Nottinghamshire is a national outlier (worst performer) in the following areas:
 - People with learning disabilities in hospital settings (Transforming Care Programme, net importer)
 - A&E waits (variation between units, but still national outlier overall)
 - Ambulance Red 1 response times
 - People eligible for continuing healthcare
- We have wide variation (best-worst) in the following areas:
 - Cancer waiting times and survival
 - Emergency bed days





Other key issues for us in Nottinghamshire

- Sustainability and affordability of services we don't currently have fully developed solutions for either:
 - Workforce particularly in primary care and some specialties, but widespread challenges
 - Clinical sustainability of some acute specialties (recruitment, volumes of activity)
 - Fragmentation / duplication / gaps in services (difficult to navigate)
 - Differential CQC ratings in many sectors (acute, care homes, general practice)
 - Nottingham University Hospitals and Sherwood Forest Hospitals merger
 - Best clinical pathways
 - Reducing unwarranted variation





NHS

We don't allocate or use public funds to best effect

- There is considerable scope to improve care and quality within our available resources through greater efficiency :
 - Handoffs and delays within / between organisations
 - Thresholds for treatment in different settings (primary, residential, acute and community care)
 - Mental and physical health parity of esteem (spend doesn't match overall population need)
- We are national outliers for (high) spend and (poor) outcomes in:
 - Mental health (some areas)
 - Genitourinary
 - Musculoskeletal







Finance and Efficiency - Scope

- Nottinghamshire wide population base
- All health services delivered to the population including; Acute, community and mental health services, primary care including prescribing, specialised services, continuing healthcare etc.
- Local Authority services delivered to the population; Adult social care, childrens social care and public health services







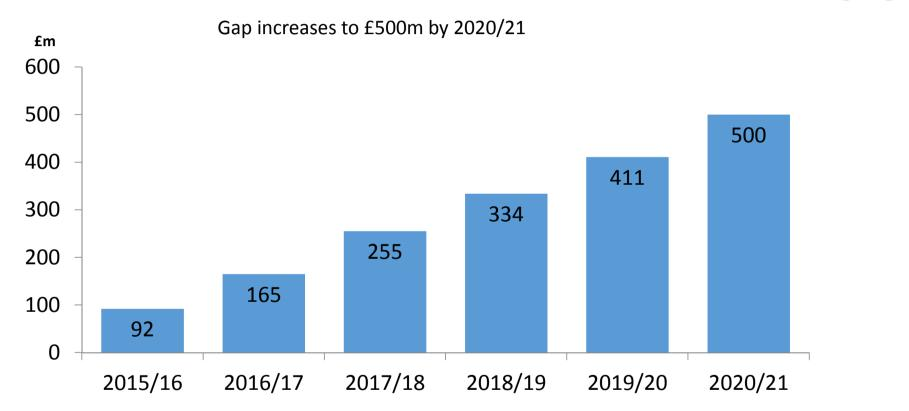
Finance and Efficiency – 'Do nothing' gap

- Income grows for health service between 2.0% 4.0% per annum, whilst there are continuing reductions to Local Government expenditure
- Cost inflation increases by between 2.0% 3.1% per annum
- Activity grows between 2.0% and 5.5% per annum
- National 'must-dos' are delivered in addition to the above
- No organisational efficiencies





Finance and Efficiency – Preliminary 'Do nothing' gap



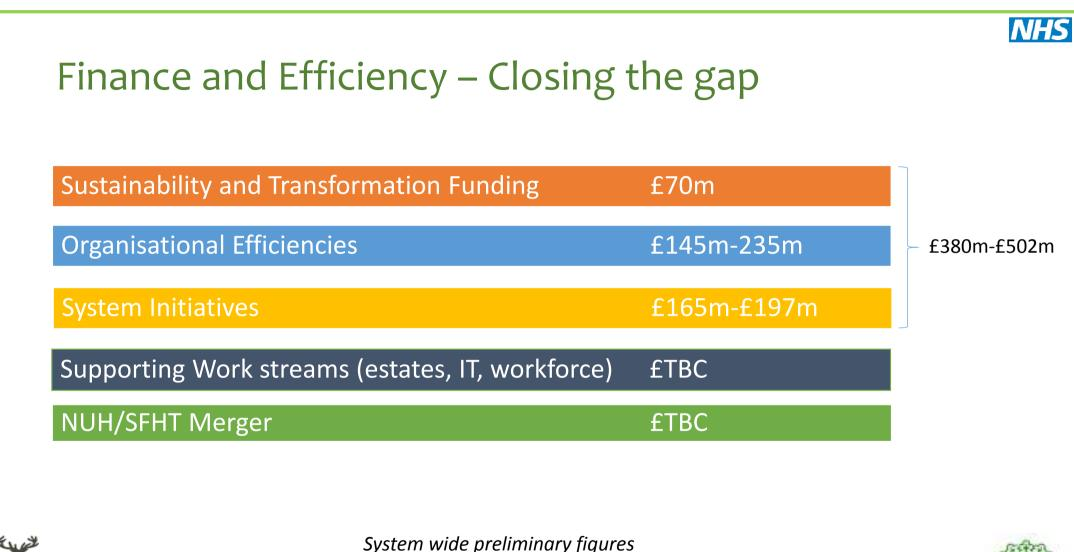


Baseline position – not a financial forecast

Note: Includes gaps of Nottingham City CCG, Rushcliffe CCG, Nottingham North and East CCG, Nottingham West CCG, Newark and Sherwood CCG, Mansfield and Ashfield CCG, City Council, Council, Nottinghamshire Healthcare Trust, Circle, EMAS, City Care, NUH, Sherwood Forest Hospitals



NHS



System wide preliminary figures



The fourth gap – Transforming Culture

- Transcending organisations, leading change across a bigger footprint as well as locally
- New practices of promoting independence/self care, consistent pathways and management of risk





NHS

The High Impact Changes to be tackled via the STP

- Prevention, self care and promoting independence
 - Improved health and wellbeing
 - Sharing responsibility for health and wellbeing
 - Good advice and information, prevention, promoting independence at every stage, effective signposting
 - A wider view: Local Authority leadership on innovation, housing and prevention
- Primary and community services
 - GP Forward View
 - Scaling up (practices federating in Nottingham City and Rushcliffe CCG)
 - Multi-disciplinary working
 - Primary care hubs
- Urgent and emergency care
 - Ensuring right care, right place
 - Preventing admission to hospital and care
 - Managing and screening risk
- Technology enabled practice, care and prevention
 - Local Digital Roadmap





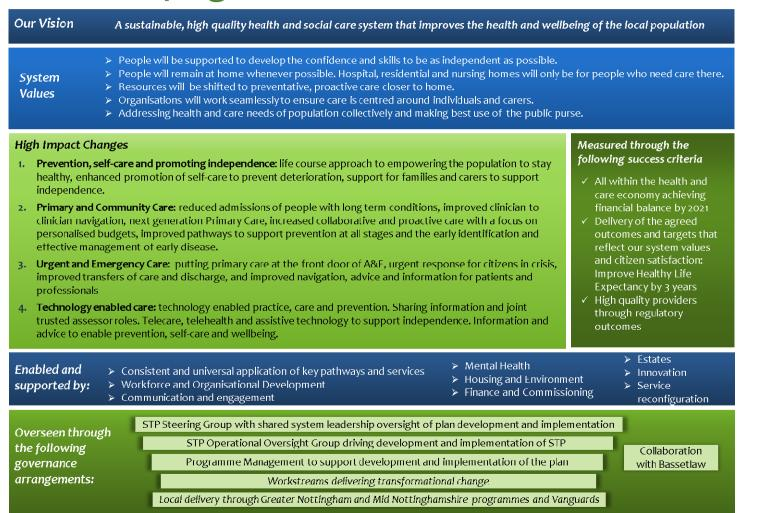
Supporting and enabling themes

- Consistent and universal application of key pathways and services
- Workforce and Organisational Development
- Mental Health
- Housing and Environment
- Finance and Commissioning
- Estates
- Innovation
- Service reconfiguration
- Communication and engagement





Our plan on a page







People who live in Nottinghamshire need us to be ambitious and tenacious

• Destiny is..not a thing to be waited for, it is a thing to be achieved.



William Jennings Bryan

