

20 February 2017

Agenda Item: 4

REPORT OF THE SERVICE DIRECTOR – FINANCE, PROCUREMENT AND IMPROVEMENT

FINANCIAL MONITORING REPORT: PERIOD 9 2016/2017

Purpose of the Report

- 1. To provide a summary of the revenue position of the County Council for the year to date with year-end forecasts.
- 2. Request approval for an additional contingency request.
- 3. To provide a summary of Capital Programme expenditure to date and year-end forecasts and approve variations to the capital programme.
- 4. To inform Members of the Council's Balance Sheet transactions.
- 5. To note the proposal to charge for work associated with academy conversions.

Information and Advice

Background

6. The Council approved the 2016/17 budget at its meeting on 25 February 2016. As with previous financial years, progress updates will be closely monitored and reported to both management and Committee on a monthly basis.

Summary Revenue Position

7. Table 1 below summarises the revenue budgets and forecast outturn for each Committee. A £5.4m net underspend is currently predicted. In light of the Council's continuing financial challenges, the key message to effectively manage budgets and wherever possible deliver inyear savings is being reinforced.

Forecast Variance as at Period 8 £'000	Committee	Annual Budget £'000	Actual to Period 9 £'000	Year-End Forecast £'000	Latest Forecast Variance £'000
4,084	Children & Young People	130,381	98,327	134,433	4,052
(2,598)	Adult Social Care & Health	216,304	150,495	213,736	(2,568)
(277)	Transport & Highways	60,416	57,810	60,001	(415)
60	Environment & Sustainability	32,044	22,417	32,082	38
283	Community Safety	3,136	1,281	3,296	160
(96)	Culture	13,301	9,564	13,187	(114)
(1,032)	Policy	24,087	17,581	22,860	(1,227)
(436)	Finance & Property	30,749	24,412	30,176	(573)
(302)	Personnel	11,105	9,115	10,721	(384)
29	Economic Development	1,467	943	1,467	-
(1,147)	Public Health *	5,360	1,481	3,880	(1,480)
(1,432)	Net Committee (under)/overspend	528,350	393,426	525,839	(2,511)
(4,645)	Central items	(16,784)	(35,093)	(21,472)	(4,688)
-	Schools Expenditure	232	232	232	-
285	Contribution to/(from) Traders	255	2,212	488	233
(5,792)	Forecast prior to use of reserves	512,053	360,777	505,087	(6,966)
281	Transfer to / (from) Corporate Reserves	(18,344)	-	(17,971)	373
938	Transfer to / (<mark>from)</mark> Departmental Reserves	(11,072)	(92)	(9,859)	1,213
-	Transfer to / <mark>(from)</mark> General Fund	(3,741)	-	(3,741)	-
(4,573)	Net County Council Budget Requirement	478,896	360,685	473,516	(5,380)

Table 1 – Revenue Expenditure and Forecasts as at Period 9

* The actual net expenditure for Public Health is skewed depending upon the timing of the receipt of grant.

Committee and Central Items

8. The main variations that have been identified are explained in the following sections.

Children & Young People (forecast £4.1m overspend, 3.1% of annual budget)

- 9. The Children's Social Care Division is reporting a forecast net overspend of £3.0m. The major contributing variances are:
 - £2.9m overspend on Provider Services (Looked After Children placements). The significant variances include a £1.5m overspend on external residential and supported accommodation placements. In addition there is a £1.2m overspend which relates to achievability issues with the 2016/17 savings target, £0.3m overspend on fostering mainly due to the Fostering Futures Scheme and £0.2m overspend on Social, Emotional and Behavioural Difficulties (SEBD) homes and 16/17 year olds living independently, £0.2m on all other budgets (Child and Adolescent Mental Health Services (CAMHS), Edge of Care, etc.). This is offset by an underspend on Adoption Interagency Placements due to the receipt of the Interagency and Adoption Reform Grant £0.4m and the Contact Service of £0.1m.
 - £0.3m overspend on staffing in social work and safeguarding teams. This overspend has arisen due to a combination of staffing changes, including extensions to agency cover for newly qualified social workers, vacancy cover and recruitment to vacant posts.

- £0.1m overspend on transport as demand continues to exceed the budget.
- £0.3m underspend on non LAC placements i.e. Child Arrangement, Special Guardianship orders and Adoption Financial Support payments. A budget pressure of £0.6m was agreed for these payments but the current forecast is showing lower growth than was previously projected.
- 10. The Education Standards and Inclusion Division is reporting a forecast net overspend of £1.8m. The major contributing variances are:
 - £2.2m overspend on Special Education Needs and Disability (SEND) home to school transport (£1.7m schools and £0.5m further education). This forecast reflects the annual review of contracts for the 2016/17 academic year and the achievability issues with the 2016/17 savings target of £0.6m. Further retendering of contracts is due to be undertaken in January which may result in additional savings.
 - £0.1m overspend on historical ongoing pension enhancements for schools based staff.
 - £0.2m underspend on Mainstream Home to School Transport. This has been identified on creation of 2016/17 academic year contracts.
 - The above variances are partially offset by maximising the use of £0.3m uncommitted Pupil Premium Grant and Higher Level Teaching Assistants Grant.
- 11. The Youth, Families and Culture Division is reporting a forecast net underspend of £0.1m.
- 12. One-off miscellaneous income of £0.3m has been identified and added to the forecast outturn for the year.
- 13. An underspend of £0.4m in Business Support is forecast which relates to savings associated with holding vacancies in anticipation of future years' budget savings. A report is being taken to a future meeting of the Personnel Committee in respect of the business support review
- 14. A full review of budget pressures and other funding issues has been undertaken and solutions have been found. These solutions will be addressed as part of the 2017/18 budget setting process.

Adult Social Care & Health (forecast £2.6m underspend, 1.2% of annual budget)

- 15. The Strategic, Commissioning, Access and Safeguarding Division is currently reporting a net underspend of £0.2m.
- 16. The North Nottinghamshire Division is currently forecasting a net underspend of £1.2m against the budget which comprises the following:
 - Residential Services are forecasting a £0.4m underspend primarily due to increased 1 to 1 funding in the Short Breaks units.
 - Day Services and Employment are forecasting an underspend of £0.6m. This overall underspend is mainly due to an underspend on staffing of £1.0m, partially offset by overspends on transport of £0.4m.
 - Bassetlaw Community Care are forecasting an underspend of £0.2m, primarily due to reductions in Younger Adult commitments
- 17. The Mid and South Divisions are forecasting a net underspend of £1.2m, The major contributing variances are as follows:

- Older Adults across the County are now forecasting an underspend of £0.6m. This is primarily due to underspends on staffing and direct payments.
- Younger Adults across the County are forecasting an underspend of £0.6m. Overall the overspend on Supported Living and Long term residential and Nursing placements primarily due to Transforming Care Cases are being offset by additional Continuing Health Care (CHC) income and an underspend on Direct Payments.

Policy (forecast £1.2m underspend, 5.1% of annual budget)

18. This forecast underspend is due mainly to reduced insurance costs and increased income in Democratic Services, together with reduced external legal fees, vacancy savings in the Business Support Centre and a reduced use of agency staff in the Programmes and Projects Team.

Finance & Property (forecast £0.6m underspend, 1.9% of annual budget)

19. The forecast underspend is mainly due to the early achievement of 2017/18 savings targets and temporary underspends on staffing in the Property Division, together with vacancy savings within the Finance, Procurement and Improvement Division.

Public Health (£1.5m underspend, 27.6% of annual budget)

- 20. This forecast underspend is due mainly to slippage in activity against the Health Check Programme, together with an underspend against the Smoking and Tobacco Programme and the Public Health Directorate.
- 21. The overall County Council forecast assumes that this net underspend will be transferred to the Public Health reserve.

Central Items (forecast £4.7m underspend)

- 22. Central Items primarily consists of interest on cash balances and borrowing, together with various grants, contingency and capital charges.
- 23. At the time of setting the 2016/17 budget, several funding allocations had not been announced and therefore assumptions about certain grants were made, based on the best information available at the time. Throughout the year confirmations are received, and current forecasts suggest a net additional grant of £1.5m will be received in 2016/17.
- 24. Interest payments fluctuate depending on expectations of future rates and anticipated slippage on the capital programme. Current Treasury Management forecasts suggest a net overspend on interest of £0.8m.
- 25. There are also £0.3m of underspends against Traders pension contributions, ongoing pension enhancements and one-off income from the dissolution of CLASP.
- 26. As in previous years, and in accordance with accounting practice, a provision was set aside in 2015/16 to meet the costs of expected redundancies that will fall in 2016/17. This was based on outstanding Section 188 notices at the time and totalled £0.7m. Redundancy payments and Pension Strain made in the current financial year have exceeded the provision by £0.3m. Two Section 188 notices have been published so far in 2016/17. A corresponding provision will be made in the 2016/17 accounts to meet the costs of redundancy that will be incurred in 2017/18. There is still some work to be done to assess the impact of the provision

created at the end of the last financial year, in year redundancies and the provision required for 2016/17.

Requests for Contingency

- 27. The Council budget includes a contingency budget of £7.6m to cover redundancy costs, slippage of savings and unforeseen events. Contingency requests approved previously total £2.4m. Table 1 assumes that £2.0m of the remaining contingency budget will be used for future requests and costs associated with redundancies.
- 28. As part of a report to the February 2017 Personnel Committee meeting, a request for contingency has been submitted to invest £86,000 to establish a resource to develop and deliver the Council's response to the Apprenticeship Levy and Public Sector Duty.

Transfer to / (from) reserves

29. A review of reserves has been undertaken to identify surplus earmarked reserves that can be released to support the budget and form part of the overall budget strategy. In total £4m of earmarked reserves have been transferred to general balances. This transfer was anticipated when the Council approved the Medium Term Financial Strategy in February.

Progress with savings

- 30. Council on 25 February 2016 approved savings proposals of £17.6m for delivery over the four year period 2016-20. These proposals are in addition to those approved previously by County Council. Officers will continue to monitor the deliverability of individual schemes and targets as part of the budget monitoring process and reflect achievability in the forecast outturn.
- 31. Issues associated with the achievement of savings relating to Children and Young People's Services were recognised, and additional funding found, as part of the Budget Report submitted to Finance and Property Committee on 8 February 2017.

32. Support works associated with Academy Conversions

33. Academies receive a £25,000 grant from the Department for Education to cover costs associated with the process of converting to an academy. A significant amount of work and cost is incurred by the Council as schools convert to Academy status. It is proposed that, in 2017/18, an element of these costs are recouped by charging academies for a financial contribution.

Capital Programme

34. Table 2 summarises changes in the gross Capital Programme for 2016/17 since approval of the original programme in the Budget Report (Council 25/02/16):

	0040/47	
	2016/17	
	£'000	£'000
Approved per Council (Budget Report 2016/17)		112,345
Variations funded from County Council Allocations :		
Net slippage from 2015/16 and financing adjustments	(5)	
		(5)
Variations funded from other sources :		
Net slippage from 2015/16 and financing adjustments	2,433	
		2,433
Revised Gross Capital Programme		114,773

Table 2 – Revised Capital Programme for 2016/17

35. Table 3 shows actual capital expenditure to date against the forecast outturn at Period 9.

Committee	Revised Capital Programme £'000	Actual Expenditure to Period 9 £'000	Forecast Outturn £'000	Expected Variance £'000
Children & Young People	40,508	15,647	39,972	(536)
Adult Social Care & Health	6,763	2,514	6,099	(664)
Transport & Highways	41,177	18,584	41,198	21
Environment & Sustainability	3,128	1,611	2,802	(326)
Community Safety	100	-	100	-
Culture	2,577	238	985	(1,592)
Policy	255	146	255	-
Finance & Property	12,977	6,589	11,596	(1,381)
Personnel	372	225	251	(121)
Economic Development	5,981	2,025	5,648	(333)
Contingency	935	-	935	-
Total	114,773	47,579	109,841	(4,932)

Table 3 – Capital Expenditure and Forecasts as at Period 9

Children & Young People

36. In the Children and Young People Committee, a forecast underspend of £0.5m has been identified. The main reason for this relates to the Schools Access Initiative programme where a small number of larger schemes, totalling £0.5m, will now take place in the 2017/18 financial year.

It is proposed that the Children and Young People's capital programme is varied to reflect the £0.5m re-profiling of Schools Access Initiative projects into 2017/18.

Adult Social Care and Health

37. In the Adult Social Care and Health Committee a forecast underspend of £0.7m has been identified. This is because the Council's contribution to the Bowbridge Road Living at Home scheme (£0.7m) will now be made in 2017/18 as a result of delays caused by legal issues.

It is proposed that the Adult Social Care and Health capital programme is varied to reflect the delayed £0.7m contribution to the Bowbridge Road Living at Home Scheme.

38. Also in the Adult Social Care and Health Committee, funding is already incorporated into the capital programme to fund capital costs associated with Supported Living. This programme enables people with challenging needs to be housed in appropriate accommodation. In addition to this, the Council has been successful in securing a £0.5m Department of Health capital grant to further the programme.

It is proposed that the Adult Social Care and Health capital programme is varied to reflect the £0.5m Department of Health capital grant to further the Supported Living programme.

Transport and Highways

39. In the Transport and Highways Committee, the Council has been successful in securing a Bus Service Operators Grant (BSOG) from the Department for Transport for £0.4m in 2016/17 and a further £0.5m in 2017/18 to purchase vehicles to improve the rural bus links with the mainline bus network.

It is proposed that the Transport and Highways capital programme is varied to reflect the additional BSOG capital grant as identified above.

Culture

40. In the Culture Committee, a forecast underspend of £1.6m has been identified. The main reason for this is that, although a number of projects within the Libraries Modernisation Programme are now progressing, planning and design issues have resulted in £0.9m slippage against the programme.

It is proposed that the Culture Committee capital programme is varied to reflect the £0.9m slippage identified against the Libraries Improvement Programme.

41. Also in the Culture Committee, the planning application to provide a new, modern Visitor Centre at Sherwood Forest was approved by Newark and Sherwood District Council in January 2017. Work will now commence on constructing the new facility but it is now forecast that £0.7m capital expenditure will be re-profiled into the next financial year.

It is proposed that the Culture Committee capital programme is varied to reflect the revised capital expenditure profile associated with the construction of the new Sherwood Forest Visitor Centre.

Finance & Property

42. In the Finance and Property Committee, a forecast underspend of £1.4m has been identified. This is mainly as a result of £0.5m slippage against the Lindhurst Development project.

It is proposed that the Finance and Property capital programme is varied to reflect the £0.5m slippage against the Lindhurst Development project.

43. Also within the 2016/17 Finance and Property Committee capital programme, there is a £150k capital budget available to fund risk management capital projects which help minimise the level of insurance costs required. It is proposed that this capital programme continues into future years, at the same level, funded from insurance reserves.

It is proposed that the Finance and Property capital programme is carried by £0.15m per annum to extend the risk management programme, funded from reserves.

Economic Development

44. **Worksop Turbine Centre** – A project to re-configure existing space at the Worksop Turbine Centre and to extend provision is already within the approved capital programme. It is proposed that further funding is approved to create additional accessible and flexible space and to grow the conferencing offer. In additional to a revenue contribution from the Economic Development budget (£90k) and reserves (£20k) there will also be a £75k contribution from the Business Rates Pool - as approved at the Nottinghamshire Economic Prosperity Committee on 23 September 2016.

It is proposed that the Economic Development capital programme is varied to reflect the additional works required at the Worksop Turbine Centre.

Financing the Approved Capital Programme

45. Table 4 summarises the financing of the overall approved Capital Programme for 2016/17.

Table 4 – Financing of the Approved Capital Programme for 2016/17

Committee	Capital Allocations £'000	Grants & Contributions £'000	Revenue £'000	Reserves £'000	Gross Programme £'000
Children & Young People	16,909	23,299	-	300	40,508
Adult Social Care & Health	5,428	1,083	252	-	6,763
Transport & Highways	10,644	30,183	-	350	41,177
Environment & Sustainability	1,853	62	600	613	3,128
Community Safety	100	-	-	-	100
Culture	2,577	-	-	-	2,577
Policy	255	-	-	-	255
Finance & Property	12,677	50	-	250	12,977
Personnel	-	82	-	290	372
Economic Development	3,340	2,574	67	-	5,981
Contingency	935	-	-	-	935
Total	54,718	57,333	919	1,803	114,773

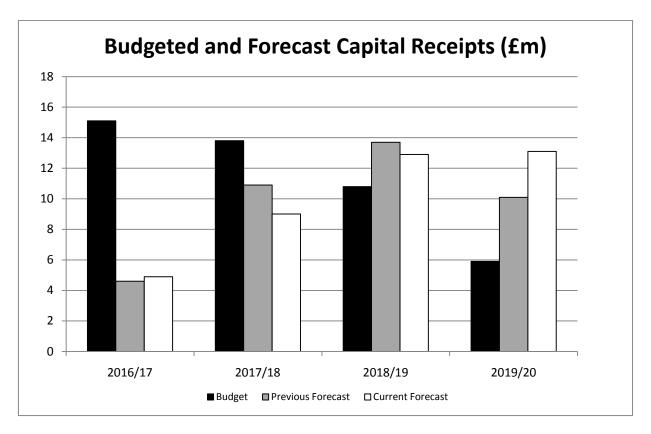
- 46. It is anticipated that borrowing in 2016/17 will decrease by £4.4m from the forecast in the Budget Report 2016/17 (Council 25/02/2016). This decrease is primarily a consequence of:
 - £23.5m of net slippage from 2015/16 to 2016/17 and financing adjustments funded by capital allocations.
 - Variations to the 2016/17 capital programme funded from capital allocations totalling £23.5m as approved to the December 2016 Finance and Property Committee meeting.
 - Net slippage in 2016/17 of £4.4m of capital expenditure funded by capital allocation identified as part of the departmental capital monitoring exercise.

Prudential Indicator Monitoring

47. Performance against the Council's Prudential Indicators is regularly monitored to ensure that external debt remains within both the operational boundary and the authorised limit.

Capital Receipts Monitoring

- 48. Anticipated capital receipts are regularly reviewed. Forecasts are currently based on estimated sales values of identified properties and prudently assume a slippage factor based upon a review of risk associated with each property.
- 49. The chart below shows the budgeted and forecast capital receipts for the four years to 2019/20.



- 50. The black bars in the chart show the budgeted capital receipts included in the Budget Report 2016/17 (Council 25/02/2016). These capital receipts budgets prudently incorporated slippage, giving a degree of "protection" from the risk of non-delivery.
- 51. The grey bars show the previous quarterly capital receipt forecasts. The white bars show the current capital receipt forecasts. The current capital receipts forecast for 2016/17 is £4.9m.
- 52. This is below the budgeted figure due to slippage on four major sites. Despite this, the overall capital receipts forecast remains relatively unchanged although an element has been reprofiled into 2020/21. To date in 2016/17, capital receipts totalling £4.2m have been received.
- 53. The number and size of large anticipated receipts increase the risk that income from property sales will be below the revised forecasts over the next three years. Although the forecasts incorporate an element of slippage, a delay in receiving just two or three large receipts could result in sales being lower than the forecast.
- 54. Current Council policy (Budget Report 2016/17) is to set capital receipts against the principal of previous years' borrowing. This reduces the amount of Minimum Revenue Provision (MRP) to be set aside each year. It is important to regularly monitor capital receipt forecasts and their effect on the overall revenue impact of the Capital Programme.

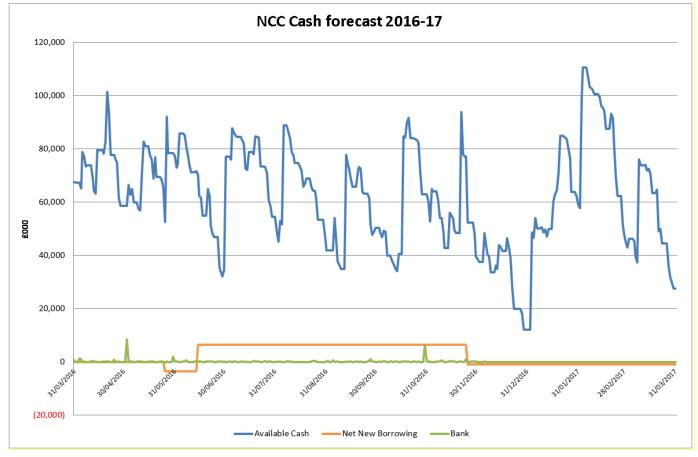
Treasury Management

55. Daily cash management aims for a closing nil balance across the Council's pooled bank accounts with any surplus cash invested in accordance with the approved Treasury Management Policy. Cash flow is monitored by the Senior Accountant (Pensions & Treasury Management) with the overall position reviewed quarterly by the Treasury Management Group. The Cash forecast chart below shows the actual cash flow position to date and forecasts for the 2016/17. Cash inflows are typically higher at the start of the year due to the

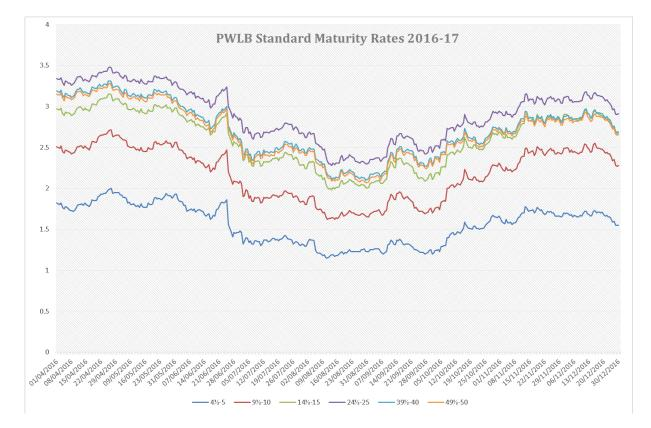
front loading receipt of Central Government grants, and the payment profile of precepts. However, cash outflows, in particular capital expenditure, tend to increase later in the year.

The chart below gives the following information:

Available cash	Surplus cash (invested in call accounts or money market funds) or a shortfall of cash indicating a need to borrow.			
Net new borrowing	New loans taken during the year net of principal repayments on existing borrowing.			
Bank	That element of surplus cash held in the Council's Barclays Bank account.			

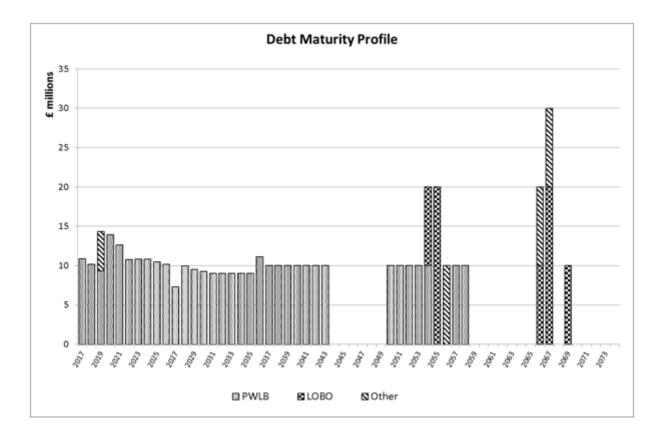


- 56. The Treasury Management Strategy for 2016/17 identified a need for additional borrowing of £52m to fund the capital programme, replenish internal balances and to replace maturing debt. However, updates to the capital programme and the reserves forecast, together with £10m additional PWLB borrowing when rates were low prior to the EU Referendum, have negated the need for any further borrowing during 2016/17.
- 57. PWLB rates remain fairly low but in the last month have returned to their pre-Referendum levels. They continue to be monitored closely to allow dips in rates to feed into decisions on new borrowing. The Council is able to take advantage of the PWLB "certainty rate" which is 0.2% below the standard rates. The chart below shows the movement in standard PWLB maturity rates during 2016/17.



- 58. Borrowing decisions will take account of a number of factors including:
 - expected movements in interest rates

- current maturity profile
- the impact on revenue budgets and the medium term financial strategy
- the treasury management prudential indicators
- 59. The maturity profile of the Council's debt portfolio is shown in the chart below. The PWLB loans are reasonably well distributed and have a maximum duration of 41 years. When deciding on the lengths of future loans the Council will factor in any gaps in its maturity profile, with a view to minimising interest rate risk, but will consider this alongside other financial factors. Longer-term borrowing (maturities up to 52 years) was obtained from the market some years ago in the form of 'Lender's Options, Borrower's Options' loans (LOBOs). These loans are treated as fixed rate loans (on the basis that, if the lender increases the rate at an option point, the Council will repay the loan) and were all taken at rates lower than the prevailing PWLB rate at the time. During June 2016 the three LOBOs from Barclays Bank were converted (by Barclays) to fixed rate loans and will now mature at their endpoints in 2055, 2065 and 2066. The remaining LOBOs are shown in the chart below also at their furthest maturity points, but could actually mature at various points before then, constituting a risk that the Council will have to then borrow at the prevailing interest rate. The 'other' loan denotes borrowing from the money markets where the main objective was to minimise interest costs, and now also includes the Barclays Bank 'LOBO's.



60. The investment activity for 2016/17 to the end of December 2016 is summarised in the chart and table below. Outstanding investment balances totalled £102m at the start of the year and £57m at the end of the period. This is around £15m lower than balances at the same time last year, reflecting the decision to delay borrowing and keep cash balances minimal for as long as possible.

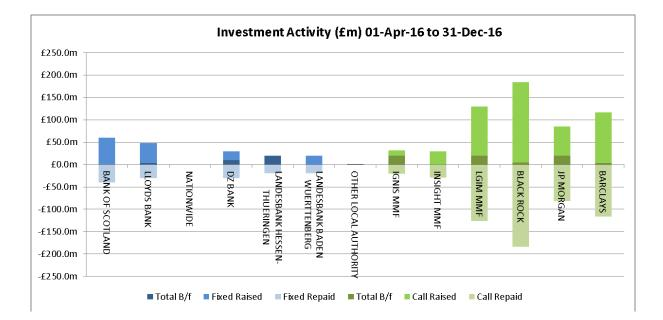
	Total B/f £ 000's	Total Raised £ 000's	Total Repaid £ 000's	Outstanding £ 000's
Bank of Scotland	-	60,000	(40,000)	20,000
Lloyds Bank	3,000	45,000	(30,000)	18,000
DZ Bank	10,000	20,000	(30,000)	-
Landesbank Hessen- Thueringen	20,000	_	(20,000)	-
Landesbank Baden				
Wuerttenberg	-	20,000	(20,000)	-
Other Local Authority	1,500	-	-	1,500
IGNIS MMF	20,000	11,200	(20,750)	10,450
Insight MMF	-	29,050	(29,050)	-
LGIM MMF	20,000	109,100	(126,150)	2,950
Black Rock	4,700	179,500	(184,200)	-
JP Morgan	20,000	64,900	(81,250)	3,650
Barclays	2,950	113,350	(116,300)	-
		I		-

652,100

(697,700)

56,550

102,150



61. As part of the Council's risk management processes all counterparty ratings are regularly monitored and lending restrictions changed accordingly.

Treasury Management Policy

Total

- 62. During the course of January the Pensions & Investment team undertook a number of equity sales to fund a new bond mandate which had been set up with Kames.
- 63. The anticipated start date of the new fund was 3 January 2017, as agreed with State Street, hence a number of equity sales were put in place around the start of the New Year.
- 64. Unfortunately there was a 2 week delay with State Street making the new account available which meant that proceeds from sales were received in advance of bond purchases.
- 65. In accordance with the 2016/17 Treasury Management Strategy a temporary increase in amounts invested in individual money market funds from £20m to £25m was agreed to hold this cash. The relevant extract from the Strategy is set out below:-
 - The maximum amount to be lent to any organisation on the approved list is subject to individual institution limits of £20m. These limits apply separately to the County Council and the Pension Fund cash investments. Only two institutions within the same group may be used at any one time. The Treasury Management Group may increase the limit for specific institutions by £10 million for investments in call accounts and MMFs with same day liquidity.

66. The actual amounts which exceeded £20m per institution were as follows:

Tuesday 17th January

• Ignis £22,550,000

Wednesday 18th January

- Ignis £22,800,000
- LGIM £25,000,000
- Black Rock £25,000,000
- 67. Following this the approved limit was reset to £20m

Procurement Performance

68. The Procurement Group continues to review the Council's performance on a regular basis. An update on Strategic Performance Information and ongoing developments will be provided for this report to Committee on a quarterly basis with the next update to be included in the Period 10 report.

Debt Recovery and Accounts Payable Performance

69. The debt recovery and accounts payable performance information will continue to be reviewed at an operational level on a fortnightly basis. The strategic performance information will be compiled for this report to Committee on a quarterly basis with the next update to be included in the Period 10 report.

Statutory and Policy Implications

70. This report has been compiled after consideration of implications in respect of crime and disorder, finance, human resources, human rights, the NHS Constitution (Public Health only), the public sector equality duty, safeguarding of children and vulnerable adults, service users, sustainability and the environment and ways of working and where such implications are

material they are described below. Appropriate consultation has been undertaken and advice sought on these issues as required.

RECOMMENDATIONS

- 1) To note the revenue budget expenditure to date and year end forecasts.
- 2) To approve the contingency request
- 3) To note the Capital Programme expenditure to date and year end forecasts and approve variations to the Capital Programme.
- 4) To note the Council's Balance Sheet transactions.
- 5) To note the proposal to charge for works associated with academy conversions.

Nigel Stevenson Service Director – Finance, Procurement and Improvement Division

For any enquiries about this report please contact:

Keith Palframan, Group Manager, Financial Strategy and Compliance

Constitutional Comments (SLB 06/02/2017)

71. Finance and Property Committee is the appropriate body to consider the content of this report.

Financial Comments (GB 23/01/2017)

72. The financial implications are stated within the report itself.

Background Papers and Published Documents

Except for previously published documents, which will be available elsewhere, the documents listed here will be available for inspection in accordance with Section 100D of the Local Government Act 1972.

None

Electoral Division(s) and Member(s) Affected

• All