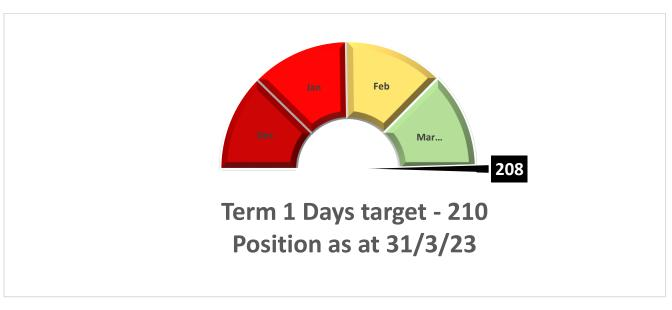
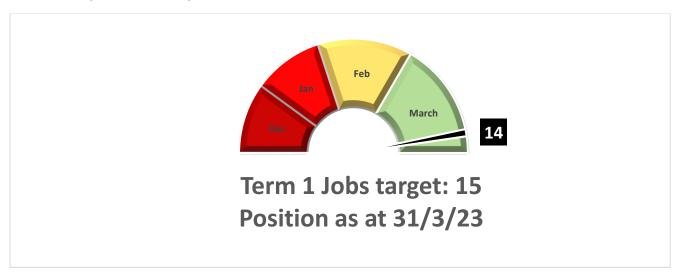
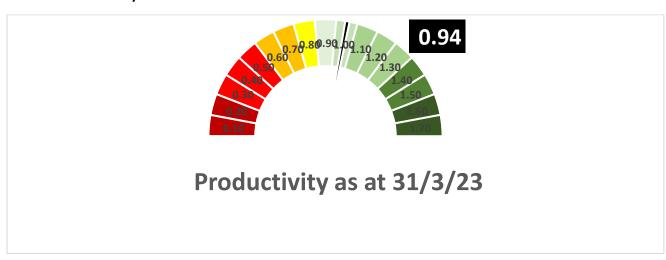
Term 3 - Inputs - Days Delivered



Term 3 - Outputs - Jobs Completed



Term 3 – Productivity Indicator



Key Performance Indicators

Performance Measure/Criteria	Target	Outcome in Term 3
1. Risk-aware Council		
Completion of Termly Plan – Days	90%	√99%
- Jobs	90%	√ 93%
Regular progress reports to:	1 per term 1 per term	✓ Completed ✓ Completed
- Governance & Ethics Committee	1 per term	✓ Completed
Publication of periodic fraud/control awareness updates	2 per annum	✓ Progress Report - Jan 2023, and Annual Fraud Report - July 2023
2. Influential Audit Section		
Recommendations agreed	95%	√ 100%
3. Improved internal control & VFM		
Percentage of Priority 1 & 2	75%	√77% of 2021/22 actions
recommendations implemented		✓94% of 2022/23 actions
(Position as of June 2023)		
4. Quality measures		
Compliance with the Public Sector Internal Audit Standards (PSIAS)	Compliance achieved	✓ External Quality Assurance review undertaken in March 2023 confirmed compliance for 2022/23
Positive customer feedback through Quality Control Questionnaire (QCQ) scores	Feedback good or excellent (where a score of 4 is excellent and a score of 3 is good)	√3.75